





AN INNOVATIVE FAMILY BUSINESS THAT ENSURES PEOPLE ARE THE **CORE OF THEIR SOLUTIONS**

For three generations, we have been creating personalized storage solutions that focus on providing productivity and efficiency for its users.

Our desire to provide products that meet the specific needs of each business while respecting the highest international standards for quality, have made us one of the leading manufacturers of storage solutions in North America and we couldn't be prouder.

MODULAR DESIGN

FLEXIBLE AND PERSONALIZED SOLUTIONS

HIGH QUALITY **PRODUCTS**

EXCEPTIONAL SERVICE





EXPERIENCE EXPERTISE QUALITY

From the initial consultation to the finishing touches, our storage solutions are designed to meet your needs and surpass your expectations.

Whether you are in the public or private sector, we work shoulder to shoulder with our certified distributors to identify the solutions that meet your requirements with the goal of making your workspace more efficient by maximizing the area at your disposal.

Our recommendations include detailed proposals, illustrated using 3D modelling, allowing you to visualize the look of the finished product and to make any last-minute alterations before it goes into production.

DESIGNING AND FABRICATING THE BEST STORAGE SOLUTIONS FOR 40 YEARS





ENVIRONMENTALLY FRIENDLY AND SUSTAINABLE SOLUTIONS

AGF Brome minimizes the impact of its activities on the environment by:

- Prioritizing the use of paints made with resins fabricated from recycled plastic, allowing us to recover hundreds of thousands of bottles each year. This also contributes to reducing plastic pollution while providing finishes that are impressively scratch, impact and abrasion resistant.
- Installing a paint room that releases zero hazardous substances.
- Using certified products that meet the strictest safety standards and requirements.
- Selecting the best quality, most robust materials that are designed to last, proving our commitment to adopting environmentally friendly, respectful, and sustainable solutions.

Our waste and waste materials are disposed of in an environmentally responsible manner which substantially reduces our environmental footprint—a goal we have been dedicated to for many years.



YEARS OF HEAVY USE WITH MINIMAL MAINTENANCE

Our products, including cabinets, storage solutions, mobile toolboxes, workstations, are designed to be long-lasting, robust and flexible.

We offer the widest range of made-to-measure products and solutions in North America. You will be spoiled for choice when it comes to building the system that best responds to your expectations and that can grow along with your company.

AGF Brome is the go-to solution for warehouse and materials handling equipment. Our mobile safety ladders, carts, platforms, self-dumping hoppers, and safety work platforms are reliable, long-lasting and safe.

We offer personalized and robust products without you having to compromise on their appearance.

QUALITY PRODUCTS ARE YOUR BEST INVESTMENT



LIFETIME GUARANTEE ON THE SLIDES FOR ALL OUR DRAWERS

TABLE OF CONTENTS

8
8 12
13
15
15
16
18
19
20
23
24
30
32
33
34



WORKSTATIONS

INFINITE POSSIBILITIES

Designed to adapt perfectly to all types of workspaces, our workstations are the perfect choice no matter the task. Available with a broad range of options, our workstations will meet your needs and requirements.

ADVANTAGES

- · SPACE OPTIMIZATION
- · EFFICIENCY
- · MAXIMIZING STORAGE AND ACCESSIBILITY

THE HEIGHT OF EFFICIENCY







11

ROBUST, EFFICIENT AND ELEGANT

Infinite adjustability that can be personalized to your needs.



- **2** OVERHEAD CABINET WITH CYLINDER DOOR
- **3 REAR PANEL**
- **4** CABINET WITH DRAWERS
- **5** OPEN OVERHEAD CABINETS
- **6** DOOR WITH WORK TRAY
- LIGHTING
- **8 WORK SURFACE**
- **9** CABINET WITH LARGE DRAWER
- **10** CABINET WITH DOOR
- **11** FLOORLESS CABINET
- 12 BASE WITH ADJUSTABLE LEGS

EXAMPLES OF CONFIGURATIONS







CABINETS

Rugged and modular





CF27-T (DRAWERS) •	CF27-P (SWING DOORS)
Width	18" 24" 30" 36" 42" 48" 60"
Depth	18" 24" 28"
Height without base	28" 31" 34" 37" 38" 40" 44" 46" 52" 58"
Capacity	440 lbs per drawer/shelf
Base	4" with levelling glides and decorative plate
Surface	Rubber Steel Stainless Steel
Key Features	

- Drawers available in multiple configurations
- Compatible with the drawer divider system to optimize space
- Includes adjustable shelves
- Includes cam lock



Levelling glides

MOBILE CABINETS

Multiples make for an efficient and durable workspace.





CM27-T (DRAWERS)	CM27-P (SWING DOORS)
Width	18" 24" 30" 36" 42" 48" 60"
Depth	18" 24" 28"
Height without wheels	28" 31" 34" 37" 38" 40" 44" 46" 52"
Capacity	440 lbs per drawer/shelf
Wheels	6" rubber - 660 lbs capacity per wheel
Surface	Rubber Steel Stainless Steel

Key Features

- Reversible handle
- Drawers available in multiple configurations
- Compatible with the drawer divider system to optimize space
- Includes adjustable shelves
- Includes cam lock



Stainless steel surface

CABINETS

Rugged, elegant, and available in a range of colours - everything you could want.





SERIES 47	1 DOOR 2 DOORS	
Width	24" 30"	36" 48"
Depth	24" 30"	24" 30"
Height without base	72" 72"	
Capacity	300 lbs per shelf	
Base	4" with levelling glides and decorative plates	

Other features

• Floorless model for used oil collection tub or garbage container also available (see photo on page 15)


Ventilated doors available



OPTIONS AND ACCESSORIES

Explore the possibilities

CHOICE OF BACK PANEL





Upper cabinet doors with soft close pistons

Space for screen and keyboard shelf

Door designed for easy removal of wheeled cart

Floorless cabinet for oil collection tub or Garbage/recycling bin

Stainless steel backing available with optional built-in outlet bar





TOOL BOXES

INDISPENSABLE


Whether you are doing large or small-scale work, you can count on our toolboxes and the reliable stress-free storage they offer. Thanks to our wide selection of sizes, configurations, and capacities, you will be spoiled for choice!

ADVANTAGES

- · OPTIMIZING SPACE TO MAXIMIZE STORAGE
- · EFFICIENCY
- · OPTIMAL ACCESSIBILITY
- · IMPROVED PRODUCTIVITY

AVAILABLE IN TWO RANGES

- · A SERIES
- · G SERIES



TOOLBOXES • A SERIES

Heavy duty - designed for industrial and commercial use

The A series is designed for clients looking for a high quality, rugged and affordable toolbox. Amateurs and professionals alike look to the A series because it is both robust and multipurpose.









TOOLBOXES • G SERIES

The toughest of the tough Designed for industrial and commercial use

Made to work hard and to last, these toolboxes are ultra-rugged, simple, and elegant. Made using the best imported European components for a no-compromise product.

	G7	G11	G13
Width	38" 50"	50" 56"	52" 62"
Depth	24"	24"	24" 28"
Height	40"	40"	43"
Drawers	7 drawers	11 drawers	13 drawers
Capacity per drawer	440 lbs		
Total load capacity	2,640 lbs		
Casters	6" German construction		
Surface coating	Rubber (stainless steel optional)		

Key Features

- Includes a "one drawer at a time" opening safety system
- Foam rubber interior coating on the drawers
- Compatible with the drawer divider system to optimize space





STORAGE CABINETS WITH DRAWER DIVIDERS

OPTIMIZED EFFICIENCY

Our storage cabinets with drawer dividers maximize available space. When everything is put away and still accessible, inventory collection is easier, saving you time and increasing productivity.

KEY CHARACTERISTICS

- HIGH CAPACITY SLIDE SYSTEM WITH A 20-YEAR MANUFACTURER'S GUARANTEE
- · RAISED BASE TO FACILITATE MOVEMENT
- · MAY ALSO BE ANCHORED TO THE FLOOR



STORAGE CABINETS

The included drawer dividers and range of options make these storage cabinets the best work mates you could ask for.







CF27 SERIES

Width	24" 30" 36" 48" 60"
Depth	18" 24" 28"
Height	33" 40" 60"
Capacity per drawer	440 lbs
Drawers	Available in several configurations



Two inch base allows for safe and easy transportation by forklift

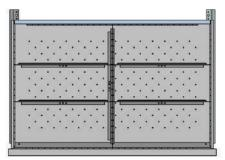


DRAWER DIVIDERS

No matter the contents of the drawer, our dividers can be adapted to suit all needs. Just ask!

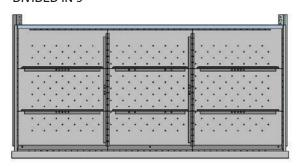
36 X 24 DRAWERS

DIVIDED IN 6



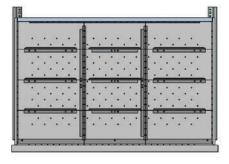
48 X 24 DRAWERS

DIVIDED IN 9

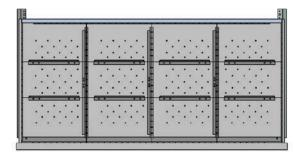




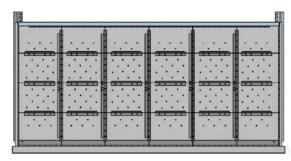
DIVIDED IN 12



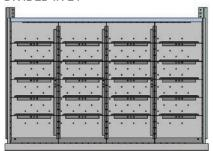
DIVIDED IN 12



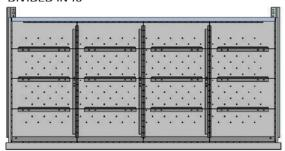
DIVIDED IN 24



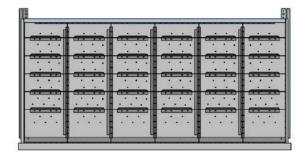
DIVIDED IN 24



DIVIDED IN 16



DIVIDED IN 36





STORAGE SHELVING SYSTEMS

AN INFINITE NUMBER OF STORAGE POSSIBILITIES

The best means of increasing the capacity of a workspace is simply the addition of a properly functioning shelving.

Our shelves are rugged and modular and can be adapted to your needs by adding sections, shelves, partitions, or drawers without sacrificing their appearance or efficiency.





Strong and secure anchoring plate

SHELVING SYSTEMS

EASILY STOWED, QUICKLY FOUND!

- **1** PERFORATED HANGING PANEL
- 2 SHELVING
- **3** HIGH CAPACITY DRAWERS
- **4** SLIDING DRAWERS
- **5** DRAWER SEPARATORS
- **6** INCLINED SHELVES
- **?** SHELVES FOR BATTERIES
- **BEAMS WITH SHELVING**
- **9** LOCKING DOOR FOR SHELVES

SHELVING STORAGE CABINETS

Rugged • Commercial and industrial use

Two options and a wealth of possibilities





Width	36" 42" 48"
Depth	12" 15" 18" 24" 30"
Height	51" 75" 87" 99" 123"

Key Features

- You select the number of shelves
- Shelving capacity available up to 600 lbs



CLOSED SHELVING

OPEN SHELVING

SHELVING WITH DRAWER MODULES

Why not add a few drawers? Our shelving units are practical, compatible with other available shelving models and are the perfect choice for optimizing storage and improving efficiency.



Width	36" 48"
Depth	18" 24" 30"
Height	18" 24" 30" 36" 48" 54" 60

Key Features

- Trim plates installation
- Several heights available for the modules
- Shelving capacity available up to 440 lbs
- Several configurations available
- Compatible with the drawer divider system
- Drawer locking systems available

EXAMPLES OF CONFIGURATIONS

Shelving with 24" and 36" drawer modules







MINI-RACKING AND TIRE SUPPORT SYSTEMS

RUGGED AND READY FOR ANYTHING!

By replacing the shelving with heavy-duty beams, the load capacity can be increased. This system is also perfect for storing tires.

MINI-RACK AND TIRE SUPPORTS

Width	36" 48" 60" 72" 96"
Depth	12" 15" 18" 24" 36" 48" 30"
Height	51" 75" 87" 99" 123"

KEY CHARACTERISTICS

- · Mini-racking is compatible with shelving system components (shelves and drawers)
- Capacity of up to 1,200 pounds per level





Sheets of plywood or steel can also be installed on each level for additional storage.

WORKSTATIONS

Multifunctional and fully integrated workstations thanks to a wide range of adjustable accessories. All you have to do is come up with your perfect workstation!



Width	48" 60" 72" 84" 96"	
Depth	24" 30" 36"	
Height	Adjustable	

- 1 Painted or stainless steel work surface with a shelving capacity of up to 5,000 lbs
- 2 Adjustable leg height
- 3 Perforated hanging panel
- 4 LED lighting
- **5** Backing with outlet bar
- 6 Adjustable shelving
- 7 Drawer banks

MADE TO MEASURE LAYOUT

STORAGE CABINETS

Industrial quality storage cabinets for demanding environments.





	1800 MODEL	1850 MODEL
Width	36" 48"	38"
Depth	18" 24"	24"
Height	72" 78"	78"
Closure	Three point handle with cylinder lock	Three point handle with hasp (requires padlock)
Interior	Four adjustable 2" shelves	Bins - Bins may also be replaced with shelves

Key Features

- Fully opening door
- Shelving capacity available up to 500 lbs



SAFETY LADDERS*

STABLE, SECURE, EXCLUSIVE

Our ladders feature a unique Pull-N-roll lever system, offering total stability. Our ladders rank among the sturdiest and safest products available.

PATENTED SYSTEM

AGF Brome has developed a unique system that has made their ladders highly sought after for their safety and ease of use. Simply pull a lever to move the ladder to where you want it and release the lever once it is in position. The feet then fall back to the ground, securing the ladder for safe use.

SAFETY MECHANISM - HANDLE







KEY FEATURES

- Complies with all ANSI, OSHA, and CSST, safety requirements and certified by an independent engineer
- · Safety certificate plate included on every ladder
- Slip resistant steps and top step
- 24" wide steps for ease of use
- Top step is 13" deep on 3 to 7 stepladders and 20" deep on 8 and 16 stepladders
- 41" guardrail around top step
- Opening available for the guardrail
- · Load capacity available up to 600 lbs





caster-rack.com | 902-468-1880 | email: sales@caster-rack.com